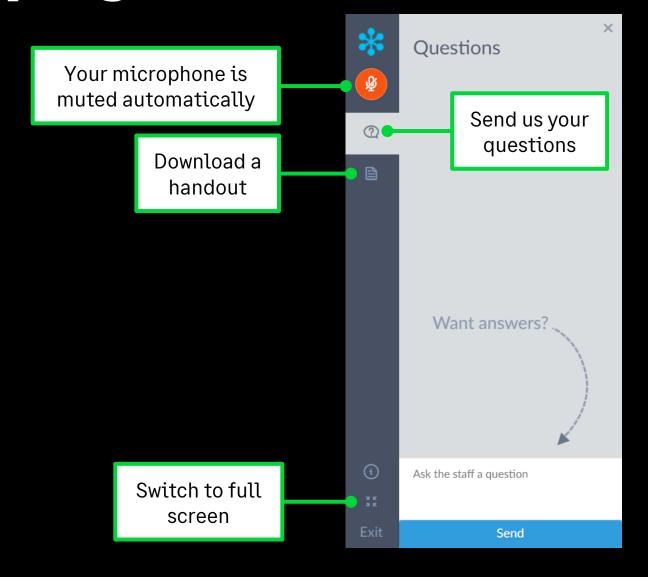
# Post your salary journals using the Nominal Link

**Presented by Michael & Duncan** 





# Housekeeping





### Contents

#### Introduction

Salary journals and the nominal link

#### Set up nominal link

Enter your nominal settings

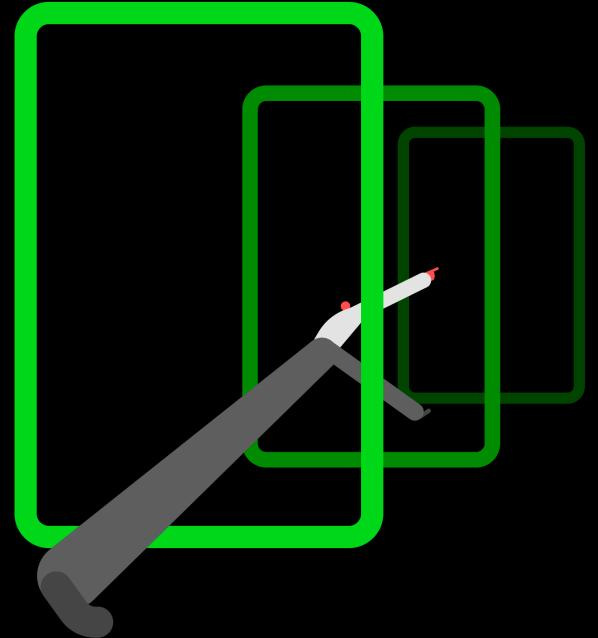
#### Post the nominal link

Post your salary journals into Sage Accounts Check the transactions in Accounts

#### **Further support & Questions**



## Introduction





# Salary journals

#### A simple example

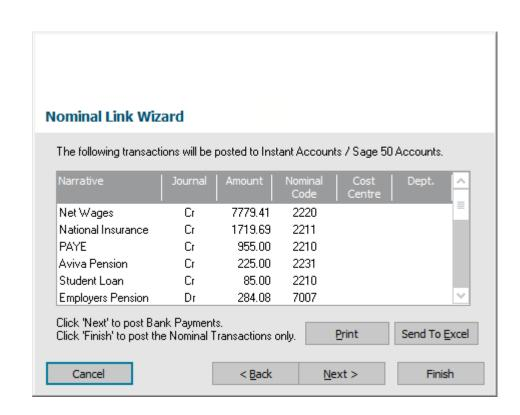
Profit and loss – Overheads – Debit		Balance sheet – Liabilities – Credit	
Salaries Includes £13,000 net pay, £4,000 tax, £2,000 national insurance (NI) and £1,000 pension	£20,000	The amount owed to HMRC Includes £4,000 tax, £2,000 employees' NI and £3,000 employer's NI	£9,000
Employer's NI	£3,000	The net pay owed to the employees	£13,000
Employer's pension	£1,000	The amount owed to the pension provider	£2,000
Total	£24,000	Total	£24,000



#### **Nominal Link**

#### What's the nominal link?

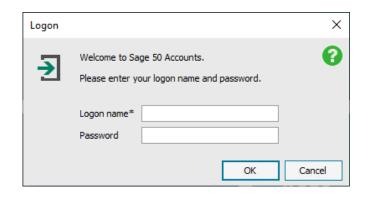
- A quick and easy way to enter salary journals into your accounts
- Enter nominal settings in Sage 50 Payroll
- Post transactions directly into Sage Accounts



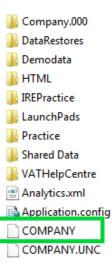
#### **Nominal Link**

#### What you'll need:


- Sage Accounts Logon name and password
- Location of COMPANY file
- Nominal codes



7000	Gross Wages
7001	Directors Salaries
7002	Directors Remuneration
7003	Staff Salaries
7004	Wages - Regular
7005	Wages - Casual
7006	Employers N.I. (Non-Directors)
7007	Employers Pensions
7008	Recruitment Expenses
7009	Adjustments
7010	SSP Reclaimed
7011	SMP Reclaimed
7012	Employers N.I. (Directors)



# Set up the nominal link





## Set up the nominal link

#### **Enter your nominal settings**

- 1. Choose Sage Accounts software or File
- 2. Browse to company file and select company (Sage Accounts)

**Tip:** Default path is C:\ProgramData\Sage\Accounts\20xx

- 3. Enter nominal codes
- 4. Set up <u>overrides</u>, if required

[i

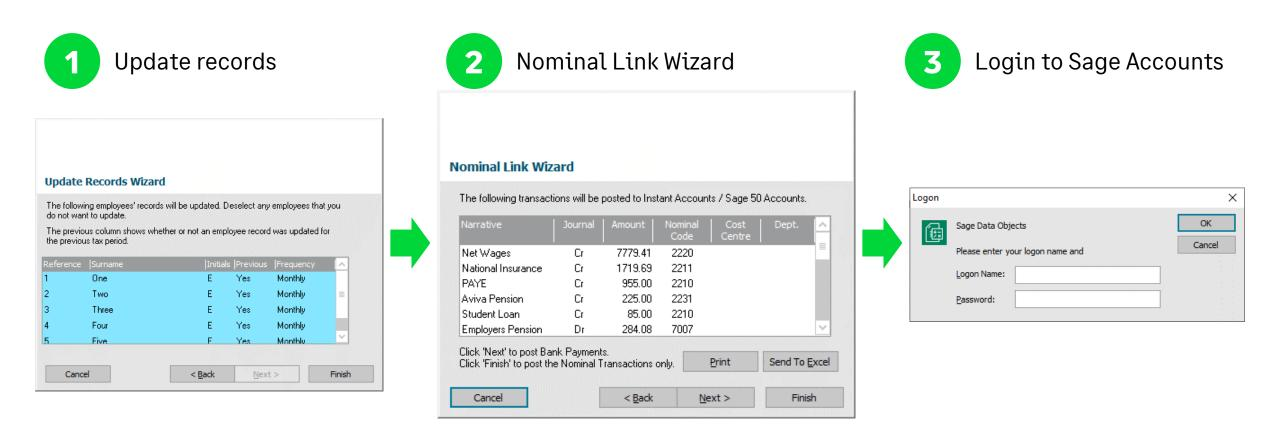
More info - <a href="https://gb-kb.sage.com/portal/app/portlets/results/viewsolution.jsp?solutionid=200427112205765">https://gb-kb.sage.com/portal/app/portlets/results/viewsolution.jsp?solutionid=200427112205765</a>

# Post the nominal link

S S S S

Sage

#### Post the nominal link

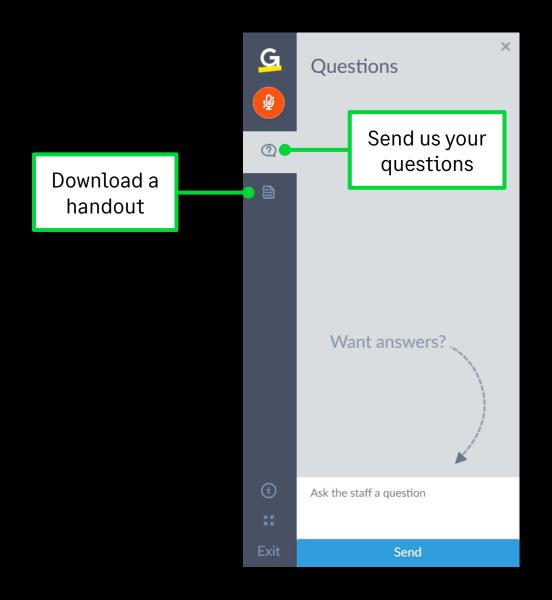




More info – <a href="https://gb-kb.sage.com/portal/app/portlets/results/viewsolution.jsp?solutionid=200427112326905">https://gb-kb.sage.com/portal/app/portlets/results/viewsolution.jsp?solutionid=200427112326905</a>

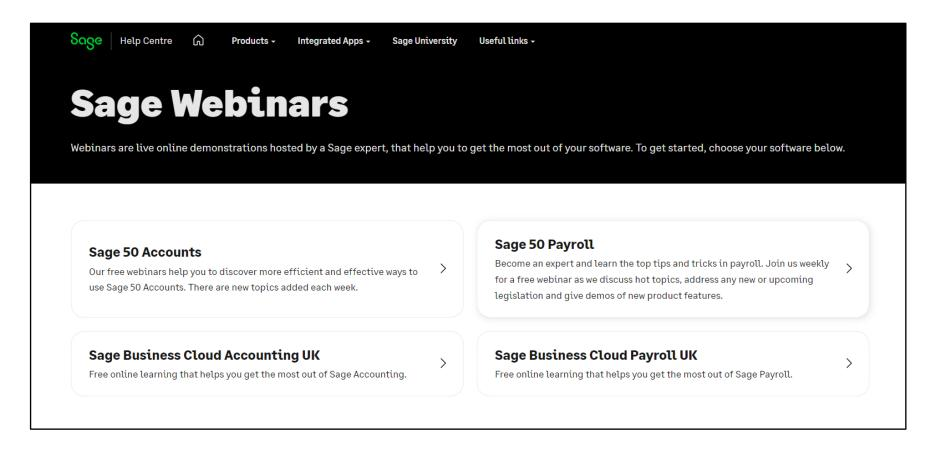
# Questions

Submit your questions in the Q&A now!





### Webinars

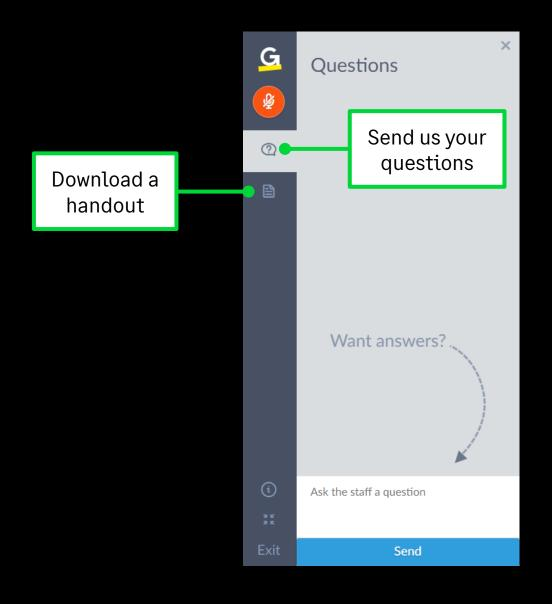


www.sage.co.uk/webinars



# Questions

Submit your questions in the Q&A now!





# Thank you!

Please take a minute to complete the short exit survey as you leave.

You'll receive a follow-up email later today.
This includes links to register for future webinars and to watch recordings.

