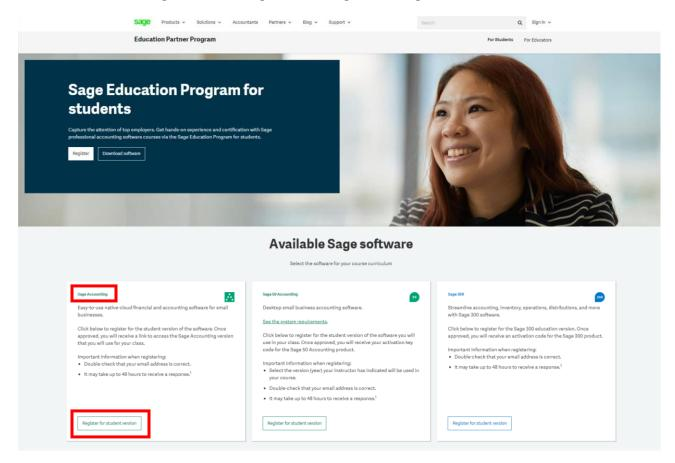


# Student instructions on how to register for your educational Sage Accounting software (aka Sage Business Cloud Accounting).

- **1.** Go to:
  - Canada https://www.sage.com/en-ca/about-us/education/
  - US https://www.sage.com/en-us/about-us/education/
- 2. Under Available Sage software, Sage Accounting, select Register for student version.



3. Complete all required details on the Registration Form and select **Submit**:

		IMPORTANT:
Register for student activation codes		Double check that your email address is correct.
✓ <b>Step1</b> — Step 2 — Step 3	Register for student	<ul> <li>It can take up to 48 hours to receive the links.</li> </ul>
First Name	activation codes	In some cases, emails will be
Last Name	✓ Step 1 — ✓ Step 2 — Step 3	sent to either your <b>junk folder</b> or blocked by your <b>Firewall</b> .
Company/Organisation	Email Address	Please check your junk folder for your email.
Country	School / Institution	
Zip or Postal Code	Opt in for marketing communications from Sage. You may opt o	ut at any time. <u>Privacy Policy</u> Previous Submit
Next		Flevious

4. Below is a sample of the email response you will receive within 48 hours:





### Welcome to the Sage Education Program

Sage is committed to providing students with the necessary tools to be successful while learning our software.

#### Get access

Sage Business Cloud Accounting student version is only valid for 12 months after registration. Click below to setup your free account:

· Sage Business Cloud Accounting - Student Version



Get trained

Sage University offers a variety of free anytime learning courses to help with your learning journey of Sage Software:

• Sage University

#### Get help

Technical support is not included with any Sage educational software. We have a wide range of online resources that can be found on Sage City to help you along your journey:

Sage City

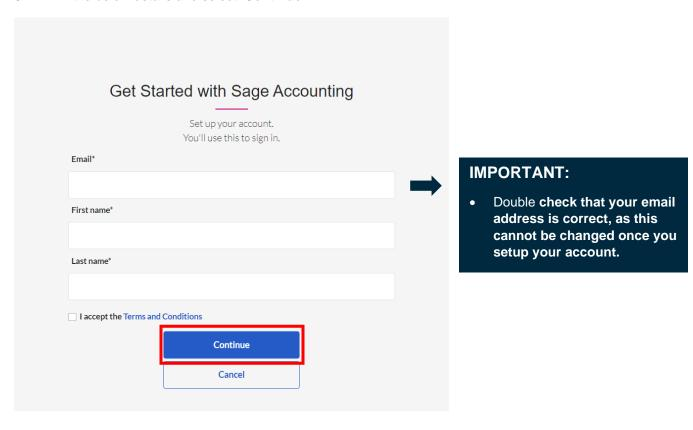
If you need assistance with your training / textbook, please contact your educational institution / lecturer directly.

Contact us by emailing **sageeducation@sage.com** should you have any questions, concerns or comments.

 Under Get Access, on the above email, select the link: Sage Business Cloud Accounting – Student Version.

Follow the link provided here to get access to Sage Business Cloud Accounting

#### 6. Fill in the below details and select: Continue



7. Create your password and select: Sign Up



# Create your account

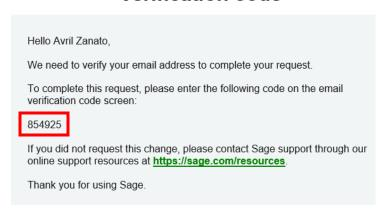
Your Sage account allows you to access all Sage products and services.

Email		
First Name		
Last Name		
Password		
	0	
Confirm Password		
	•	
By signing up, you agree to the terms and conditions.		
· ·		
Sign Up		

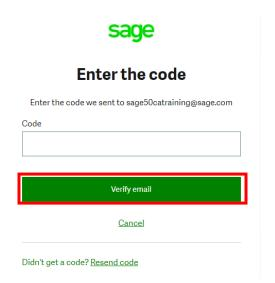
8. Sage will email you a Verification Code as shown in the email example below:



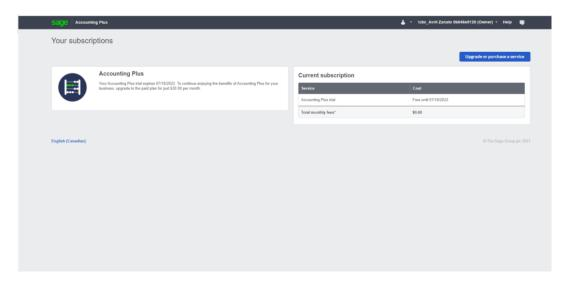
## Verification code



9. Enter this verification code as requested on the screen below and then select: Verify email



10. You now have access to your student version and start learning



## I need technical help.

**IMPORTANT:** Technical support is not included with any Sage educational versions.

However, we have compiled a list of FAQ's and online resources to help you through your educational journey with Sage. Visit: https://www.sagecity.com/support\_communities/sage\_students/w/sage-student-instructor-resources

Select the Sage software educational version you are using listed on the left column for online assistance.

TIP: Searching the Sage Knowledgebase is a great place to start

